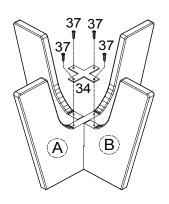
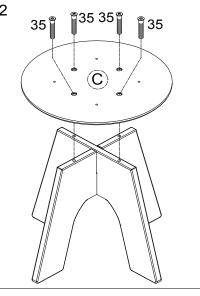
ASSEMBLY INSTRUCTION

TL8815

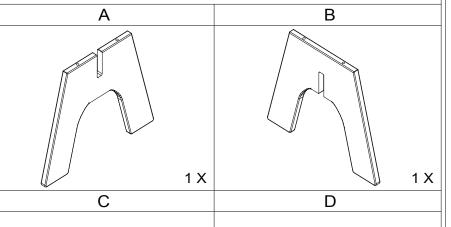
STEP 1



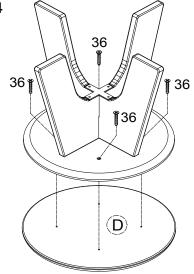
STEP 2



PART LIST



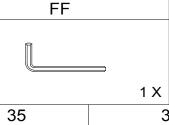
STEP 4



COMPLETE



FF




1 X



34

36





	(*)
	21MM
4 X	

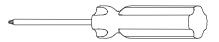
14MM 4 X

1 X

1 X

- During assembly children should be kept away from the product due to possible risk of injury.
- Do not use this item if any components are missing or damaged.
- Maximum weight limit = 30 kgs

Tool required for assembly



4 X

Assembly to be carried out by a competent adult only